


#### INNOVATION AND IMPROVEMENT ----



MANAGEMENT AGENCY



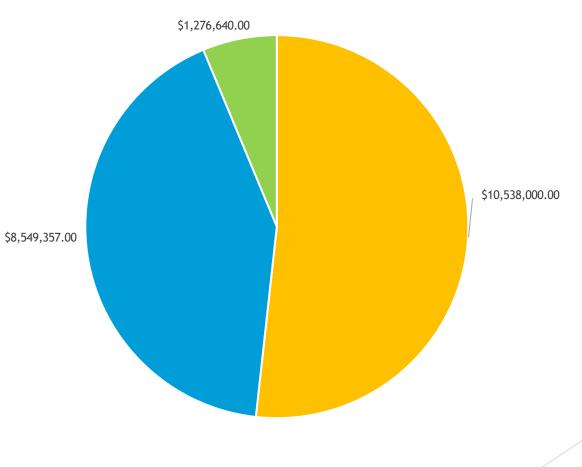
# SAMA Financial Report



#### 2019 ANNUAL MEETING

## 2018 Financial Results

2018 SAMA Revenue Sources





## 2018 Revenue Highlights:



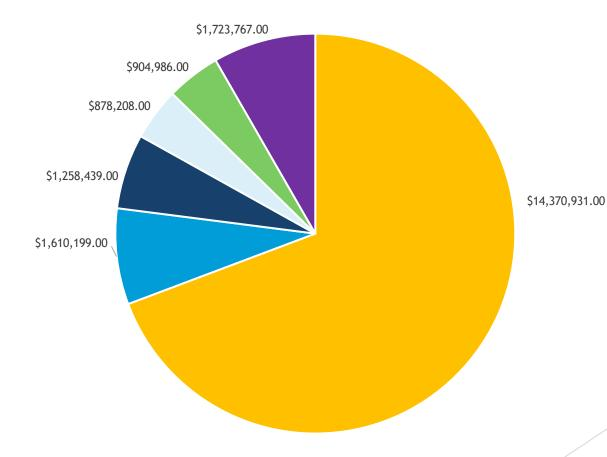
- Shift from \$1.2M in restricted Technology Infrastructure Program funding to \$600,000 in technology maintenance funding (shared equally between Province and municipalities).
- 4 new municipal clients for SAMA: cities of North Battleford and Meadow Lake, towns of Battleford and Nipawin



#### 2019 ANNUAL MEETING

#### 2018 Financial Results

2018 SAMA Expenses





## 2018 Expense Highlights:

2019 ANNUAL MEETING

- No cost of living salary increases for staff (Collective Bargaining Agreement expired December 31, 2016 and a contingency for settlement has been set aside)
- 3.5 new appraiser positions for 4 returning clients and 2 new IT positions for technology maintenance
- \$350,000 increase in computer expenses mainly due to new ongoing costs from TI Program enhancements.



#### 2018 Audit Results

2019 ANNUAL MEETING

Clean audit opinion from Deloitte LLP

Reserves of \$2,912,807 (around 14% or one-and-a-half months of operating expenses)

Unrestricted surplus of \$185,018



## 2019 Financial Outlook:

Municipal funding increased by \$146,921 (1.7%)

#### 2019 ANNUAL MEETING

- Provincial funding increased by \$850,000 (8%) and targeted for increasing inspection capacity
- Major budget categories budgeted to increase at 2% or less in accordance with 2018-2021 Business & Financial Plan